Heathfield&Co

Product Specification Sheet

TABLE LAMP | AMELIA ANTIQUE MEDIUM



PRODUCT INFORMATION

Base Code: TL-AMEL-ABRS-ANTI-MED Material: Glass Finish shown: Antique Metalwork: Antique Brass Lampshade: 14" Roman Drum / SH-14-RMDR Flex: UK & EU 1.5 metres of Black twisted flex / US Black braided flex

TECHNICAL INFORMATION

Weight: 3.4kg / 7.4lbs Plug: Black 13amp UK plug / Black Schuko EU plug / Black US polarised plug Switching: Black inline switch Lamping: 1x E27 lampholder / 1x E26 US lampholder 60W max. LED lamps recommended. Lamps not included

BASE HEIGHT: 335 mm / 13^{1/4"} TOTAL HEIGHT: 615 mm / 24^{1/4"} BASE WIDTH: 170 mm / 6^{3/4"} SHADE WIDTH: 355 mm / 14"

UKCA / CE / UL COMPLIANT

WARRANTY

10 years*

FINISHING NOTE

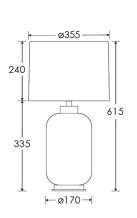
All our glasswork is hand blown and will vary from piece to piece - variations in form and proportion. Colour formation, pattern and finishing details are unique

to each lamp and it is part of the charm that no two products are exactly the same.

CLEANING INSTRUCTIONS

The finishes on this luminaire only require regular cleaning with a soft dry duster. Abrasive or chemical cleaners may harm the finish and should not be used. Shade to be dusted with a clean dry cloth.

*Please refer to our Terms & Conditions for further information.



Dimensions in mm and approximate

H& CO LIGHT BEYOND DESIGN

www.heathfield.co.uk | + 44 (0) 1732 350450 | sales@heathfield.co.uk Unit 1, Priory Road, Tonbridge, Kent, TN9 2AF, United Kingdom. This specification is subject to our standard Terms & Conditions, a copy of which can be found at heathfield.co.uk. © 2022 Heathfield & Co. All rights reserved.

Heathfield&Co

Product Specification Sheet

TABLE LAMP | AMELIA EMERALD MEDIUM



PRODUCT INFORMATION

Base Code: TL-AMEL-ABRS-EMER-MED Material: Glass Finish shown: Emerald Metalwork: Antique Brass Lampshade: 14" Roman Drum / SH-14-RMDR Flex: UK & EU 1.5 metres of Black twisted flex / US Black braided flex

TECHNICAL INFORMATION

Weight: 3.4kg / 7.4lbs Plug: Black 13amp UK plug / Black Schuko EU plug / Black US polarised plug Switching: Black inline switch Lamping: 1x E27 lampholder / 1x E26 US lampholder 60W max. LED lamps recommended. Lamps not included

BASE HEIGHT: 335 mm / 13^{1/4"} TOTAL HEIGHT: 615 mm / 24^{1/4"} BASE WIDTH: 170 mm / 6^{3/4"} SHADE WIDTH: 355 mm / 14"

UKCA / CE / UL COMPLIANT

WARRANTY

10 years*

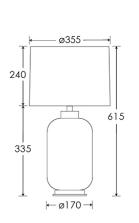
FINISHING NOTE

All our glasswork is hand blown and will vary from piece to piece - variations in form and proportion. Colour formation, pattern and finishing details are unique to each lamp and it is part of the charm that no two products are exactly the same.

CLEANING INSTRUCTIONS

The finishes on this luminaire only require regular cleaning with a soft dry duster. Abrasive or chemical cleaners may harm the finish and should not be used. Shade to be dusted with a clean dry cloth.

*Please refer to our Terms & Conditions for further information.



Dimensions in mm and approximate

www.heathfield.co.uk | + 44 (0) 1732 350450 | sales@heathfield.co.uk Unit 1, Priory Road, Tonbridge, Kent, TN9 2AF, United Kingdom. This specification is subject to our standard Terms & Conditions, a copy of which can be found at heathfield.co.uk. © 2022 Heathfield & Co. All rights reserved.

Heathfield&Co

Product Specification Sheet

TABLE LAMP | AMELIA MIDNIGHT MEDIUM



PRODUCT INFORMATION

Base Code: TL-AMEL-ABRS-MIDN-MED Material: Glass Finish shown: Midnight Metalwork: Antique Brass Lampshade: 14" Roman Drum / SH-14-RMDR Flex: UK & EU 1.5 metres of Black twisted flex / US Black braided flex

TECHNICAL INFORMATION

Weight: 3.4kg / 7.4lbs Plug: Black 13amp UK plug / Black Schuko EU plug / Black US polarised plug Switching: Black inline switch Lamping: 1x E27 lampholder / 1x E26 US lampholder 60W max. LED lamps recommended. Lamps not included

BASE HEIGHT: 335 mm / 13^{1/4"} TOTAL HEIGHT: 615 mm / 24^{1/4"} BASE WIDTH: 170 mm / 6^{3/4"} SHADE WIDTH: 355 mm / 14"

UKCA / CE / UL COMPLIANT

WARRANTY

10 years*


FINISHING NOTE

All our glasswork is hand blown and will vary from piece to piece - variations in form and proportion. Colour formation, pattern and finishing details are unique to each lamp and it is part of the charm that no two products are exactly the same.

CLEANING INSTRUCTIONS

The finishes on this luminaire only require regular cleaning with a soft dry duster. Abrasive or chemical cleaners may harm the finish and should not be used. Shade to be dusted with a clean dry cloth.

*Please refer to our Terms & Conditions for further information.



Dimensions in mm and approximate

www.heathfield.co.uk | + 44 (0) 1732 350450 | sales@heathfield.co.uk Unit 1, Priory Road, Tonbridge, Kent, TN9 2AF, United Kingdom. This specification is subject to our standard Terms & Conditions, a copy of which can be found at heathfield.co.uk. © 2022 Heathfield & Co. All rights reserved.